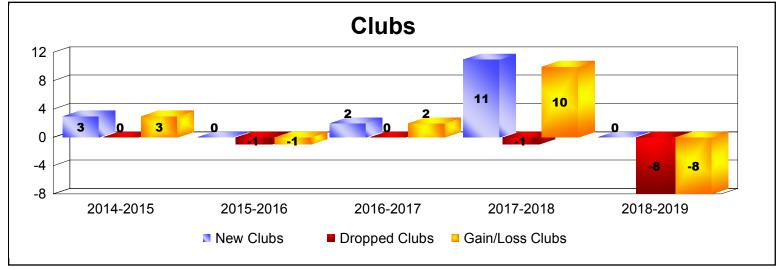
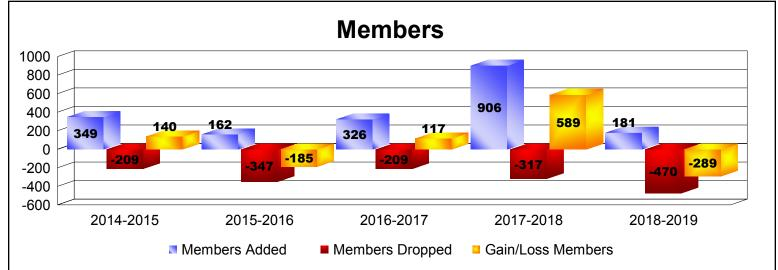
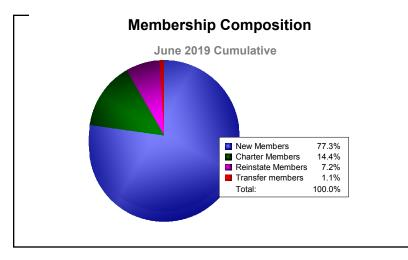
District 316 A

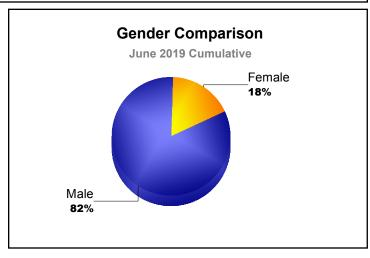
As of June 2019 Cumulative

Year	New Clubs	Dropped Clubs	Gain/ Loss Clubs	New Members	Charter Members	Reinstate Members	Transfer Members	Total Member Added	Total Members Dropped	Gain/ Loss Members
2014-2015	3	0	3	233	98	15	3	349	-209	140
2015-2016	0	-1	-1	132	2	25	3	162	-347	-185
2016-2017	2	0	2	216	57	31	22	326	-209	117
2017-2018	11	-1	10	613	274	16	3	906	-317	589
2018-2019	0	-8	-8	140	26	13	2	181	-470	-289
Average	3	-2	1	267	91	20	7	385	-310	74









MBR0065 Page 1 of 1 10/3/2019 3:10:45PM